Learning Objective: KS2 – read books that are structured in different ways and read for a range of purposes

Idea	Differentiation	
When using books to support your topic learning, ask the children to compare and contrast different features (use of pictures, formal/informal tone, glossary, font size/form, etc.) in the resources they are given.	For a lower Guided Reading group, this could be used to focus their attention on the features, regardless of their specific appearance on the page. Ask more able readers to work independently, during your Guided Reading carousel, to categorise the resources in different ways.	
Compare play, narrative and poem versions of the same story (e.g. Little Red Riding Hood). Discuss how the layout changes the way we read the text, both silently and aloud. Cut up extracts from the texts, and challenge children to sort them into the different versions, justifying their choices.	For less able readers , leave in key words/ features that will help them identify the type of text.	
Have a , and ask children to find examples of different texts. Make photocopies of pages/covers to add to the display.	Give more able readers a stack of photocopies to sort into 'reasons to read'. Encourage them to look for texts which could be read for more than one purpose.	
Ask parents to include evidence of reading for a range of purposes (not always their school-issue reading book) in their They've heard of 'thinking outside the box', right? Well this is 'reading outside the book'! Examples could include: following a recipe to make cakes; researching the best way to look after their pet; reading a player profile in a match programme; helping to set up a new game console/toy; etc.)	Reluctant readers might be more encouraged to discuss and record their reading once they know that all types of reading are eligible. Challenge able readers , particularly once they are free-readers, to when/where they have read something and for what purpose.	
Investigate a range of books aimed at all ages from babies to adults. Discuss how	Weaker readers may enjoy seeing how far they've come in their reading, especially if	

they are different and why this is necessary. What similarities can they also find?	they feel a bit left behind by friends' reading skills. For these children, you may want to leave out any books aimed at older children/adults but include 'easy readers' versions of more age-appropriate topics/ stories.
Broaden out the objective - ask the children to think of reasons why reading a book is a great idea ! Have a class competition to think of as many as possible. Vote on which ones they think are the most important - encourage them to explain their choices. Turn their ideas into a poster for your (and then share a photo of it on Twinkl for everyone to see!)	Set a homework activity for your more able readers: use dictionaries or the internet to find some great quotes about reading from famous people/authors. Add these to your display.

Name


Reading 'Outside the Book'

Where do you think you read most often? At school? While eating your tea? On the sofa? Under the covers at night?


This reading challenge is all about **where**, **when** and **what** you read. Every time you find yourself reading, remember and make a note here. You'll be surprised!

When I read	What I read
Shopping with mum	Healthy eating guide on a soup tin.
On the way home	A poster about the new leisure centre.
	Shopping with mum

Date___







Who is the author?


Who wrote the story?

My Lovely Story

<section-header>Who is the illustrator?

Who drew the pictures?

What is the title?



The Ugly Duckling



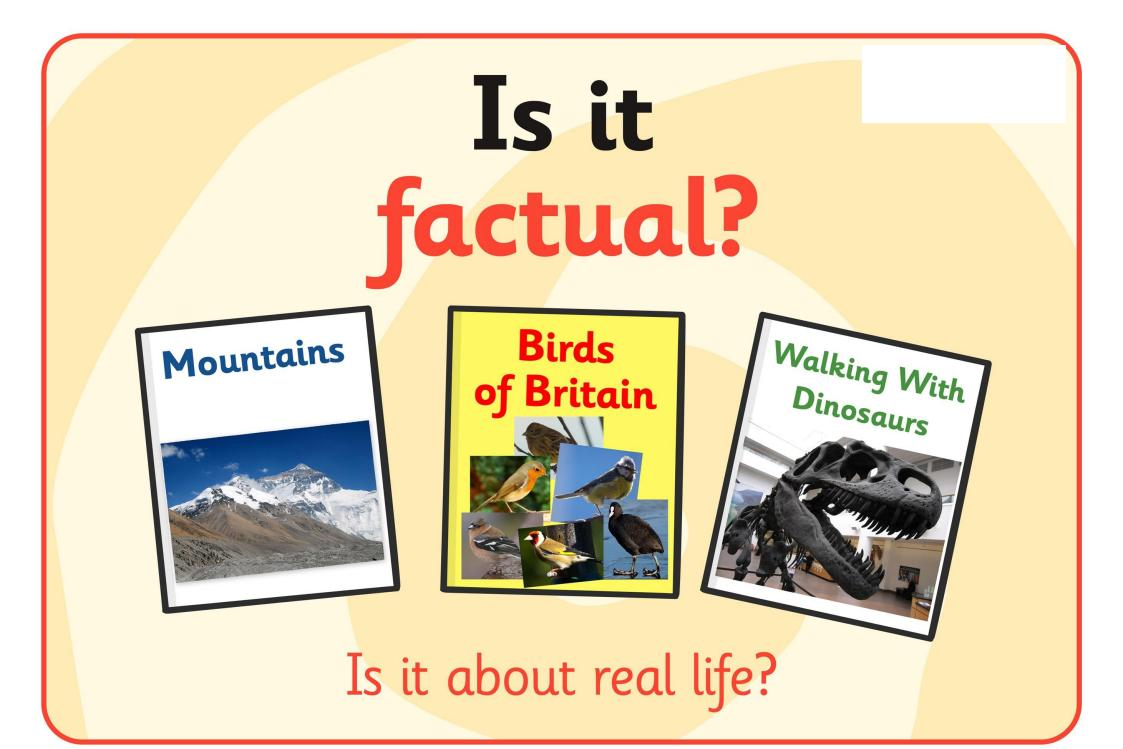
Hansel and Gretel



What is the book called?



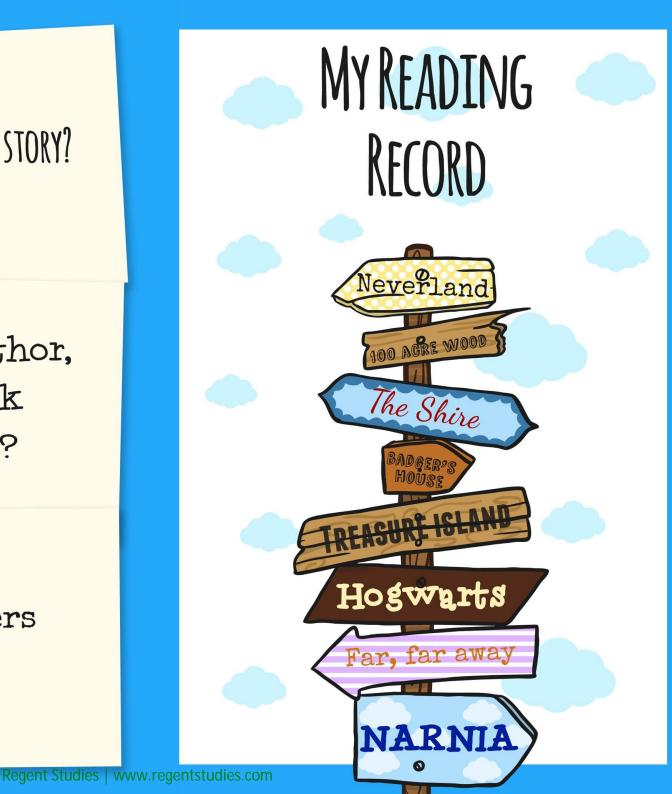




WHO ARE THE CHARACTERS IN YOUR STORY?

If you were an author, what kind of book would you write?

Who are the characters in your story?



MY READING RECORD

Title:

Author: _____

This book is about: _____

My favourite part was: _____

I liked this part because _____

Tricky words: _____

MY READING RECORD

Title:

Author: _____

This book is about: _____

My favourite part was: _____

I liked this part because _____

Tricky words: _____

My star rating: \bigwedge \bigwedge \bigwedge \bigwedge



MY READING RECORD

Title:

Author: _____

This book is about: _____

My favourite part was: _____

I liked this part because _____

Tricky words: _____

MY READING RECORD

Title:

Author: _____

This book is about: _____

My favourite part was: _____

I liked this part because _____

Tricky words: _____

My star rating: \bigwedge \bigwedge \bigwedge \bigwedge











